


FIXTURE TYPE:	BACK-LIT LED PANEL LIGHT
NOTES:	
UPDATED DATE:	Feb, 2023

BACK-LIT LED PANEL LIGHT













PRODUCT OVERVIEW

The back-lit LED panel light give a beautiful, uniform and soft light on the surface.

The lens on the LEDs distribute the LED light even and with anti-glare. This panel light is adapted back-lit technology, it won't get yellowing after using long time period.

The outer frame is made of aluminum alloy by anodizing, and light source is LED. The frame is simple and luxurious. The whole light has good lighting effects and can bring people the feeling of beauty.

KEY FEATURES

- Wattage and CCT tunable.
- PMMA lenses over LEDS/PS diffuser
- High lumen efficient 125lm/w.
- Embedded and Suspending mounting.
- ETL,DLC5.1 listed.
- 5 years warranty.
- Full series:2*2FT,2*4FT,1*4FT.
- High quality powder coating board, rust against.
- 0-10V dimmable in standard configuration.

APPLICATION

- Office/shool
- Subway&train station
- Supermarket,etc



CCT and Power Switches at the back of the fixture

PERFORMANCE SUMMARY

Construction & Mater	rials			
Diffuser	Acrylic lens and PS cover			
Housing	Powder coating rust against Sheet Metal Board & 6063 Aluminum Frame			
Finish	Pure White			
Environmental System	1			
Work Environment	Suitable for dry an	d damp location		
Operating Temperature	-20℃ to 45℃			
Parameter				
CRI	>80			
Efficacy	125lm/w-140lm/w	(125lm/w on average)		
	Single color:3000K,3500K,4000K,5000K,5700K,6500K			
CCT	3CCT tunable:4000K-5000K-6500K/3000K-4000K-5000K			
	5CCT tunable:3000K-4000K-5000K-5700K-6500K			
Input Voltage	0-347Vac; 50/60HZ			
	2*2FT	40W		
Wattage	1*4FT	30W,40W		
	2*4FT	50W,60W,72W		
Dimming	0-10V dimming			
Certification	cETLus,DLC Premium			
	Input voltage	100-277Vac or 100-347Vac; 50/60HZ		
	Battery type	Li-ion battery		
Emergency	Output power	8W/18W		
Backup(Separate to buy)	Charge time	>24hrs		
	Emergency time	>1.5hrs (90min)		
	Installation	Field Installation		

ORDING GUIDE

Example: MC-BP22F-40XXXX						
PRODUCT	SIZE	Wattage	First X	Second X	Third X	Fourth X
			Color/CCT	Tunable	Emergency	Voltage
BP	22F 2×2FT	40	A 3000K	S Single	Blank Emergency	Blank
Back-lit	14F 1×4FT	40W or	B 3500K	color	model	100-277V ac
Panel Light	22F 2×4FT	40-30-20W	C 4000K	D CCT and	N Non-emergency	A
		50	D 5000K	power tunable	model	100-347V ac
		50W or	E 6500K	P Power		
		50-40-30W	H 5700K	tunable		
		60	I 4000-5000-6500K			
		60W or	K			
		60-50-40W	3 000-4000-5000K			
		72	L			
		72W	3000-4000-5000K-			
			5700-6500K			

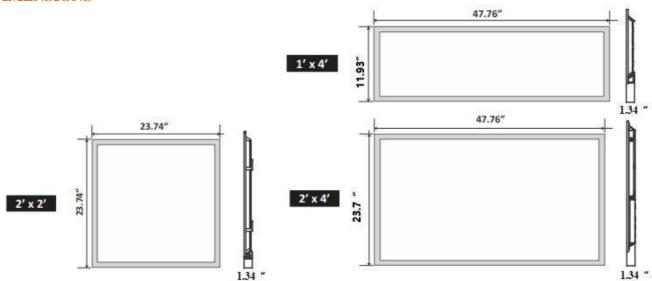
INSTALLED OPTIONS

IMAGE	MODEL NUMBER	DESCRIPTION
	MC-SMK14	1'*4' surface mounting kit
	MC-SMK24	2'*4' surface mounting kit
	MC-SMK22	2'*2' surface mounting kit
	MC-BP-JBOX	Hanging Kit
	MC-SKY-FRAME	Recessed frame for high ceiling performance

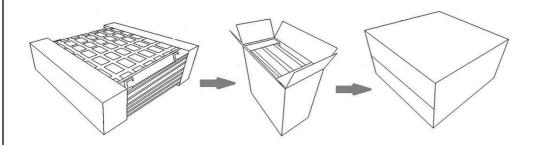
SENSOR OPTIONS

IMAGE	MODEL NUMBER	Controller	SENSOR TYPE	DESCRIPTION	
	HD08VR-M-1	Remote Control HD05R	Microwave	 NLC/DLC Qualified Product Tiny Microwave Sensor with/out Bluetooth-Mesh, PIR Version Interchangeable. 	
**	HD08VR-MB-1	HAISEN BLUE APP		 Audio-Jack Classic Connection, 0-10V Dimming, with Daylight Harvesting 	
	HD08VR-P-1	Remote Control HD05R	PIR	 NLC/DLC Qualified Product Tiny PIR Sensor with/out Bluetooth-Mesh, Microwave Version Interchangeable. Audio-Jack Classic Connection, 0-10V Dimming, with Daylight Harvesting 	
	HD08VR-PB-1 autontr	HAISEN BLUE APP	2.11		

DIMENSIONS



PACKAGING INFORMATION



Model	Packing Detail				
Model	L(cm)	W(cm)	H(cm)	PC/CTN	GW(Kg)
2'×2'	66	27	68	6PC	15.2
1'×4'	127	27	37	6PC	14.6
2'×4'	129	20	68	4PC	18.9



 $\frac{www.hiluxlight.com}{0086\text{-}0075\text{-}23727896} \quad \underline{info@hiluxlight.com}$

ADD:Shenzhen,GuangDong Provience,China